

Ence, Energía y Celulosa

1Q12 Results



1Q12 Results



Solid operating results in 1Q12 based on...

... the strong production and sales growth of pulp and electricity ...

In line with 2012 targets

3

... the decreasing trend in cash cost to reach €338/t ...

4

... and the maintenance of financial strength in terms of debt and liquidity

5

1Q2012 numbers are showing a clear improvement compared to 4Q11 ...

6

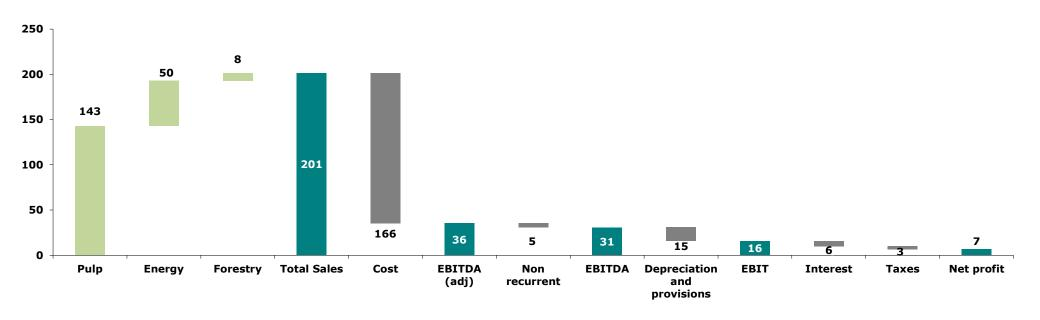
... with good outlook for prices in 2Q12 and the rest of the year, as witnessed by the announced increase to \$800/t from May 1st



Strong 1Q12 results based on ...



Breakdown of 1Q12 P&L (M€)

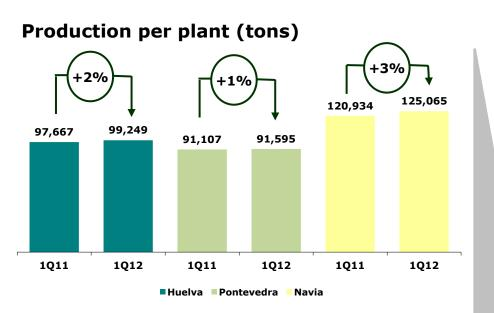


- 7% growth in pulp sales has partialy offset the decline in the average selling price in 2012 (average pulp price in 1Q11 was \$850/t vs \$703/t in 1Q12)
- Strong increase in energy sales, reaching an annual growth above 17%
- The quarter does not include the entire price increase to \$760/t fully implemented by the end of March, which supports a strong improvement in results in 2Q12

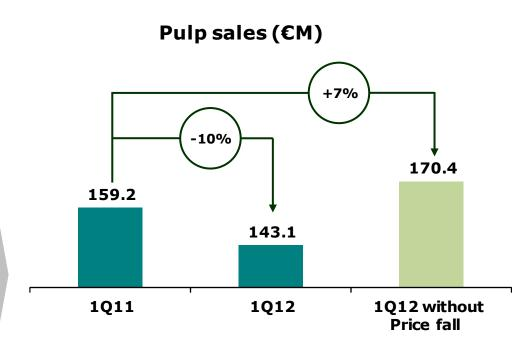


... the excellent operational performance of pulp production ...





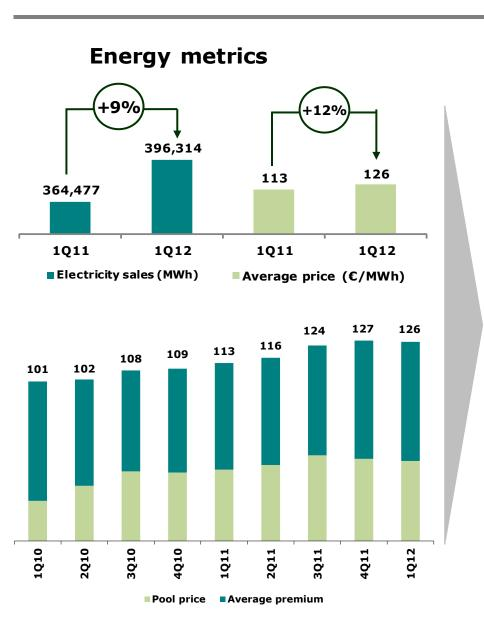
- +2% increase in cellulose production in line with company targets
- Pontevedra made its maintenance shutdown in March, while Navia and Huelva have scheduled their stoppages in April and May, respectively

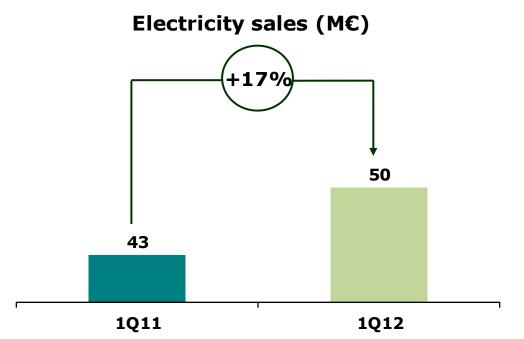


 The strong growth in production over the past 12 months has compensated a less attractive pricing environment

... and electricity generation





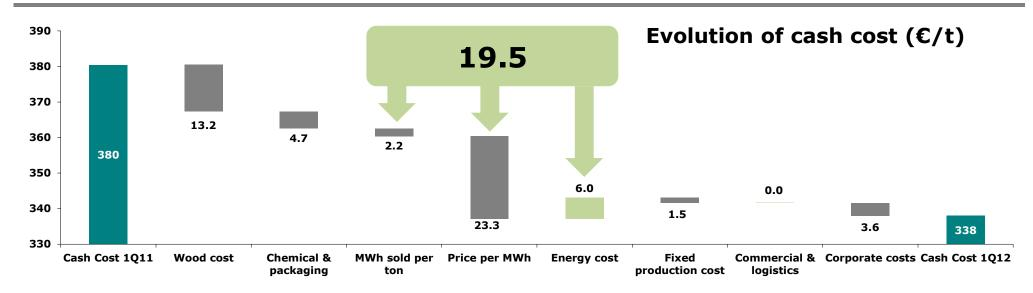


- Increased production of electricity linked to the production of cellulose (+8% for the year)
- Improvement in the average selling price due to the increased weight of the biomass generation in the production mix (76% of production), improved pool prices and the yearly tariff review linked to inflation

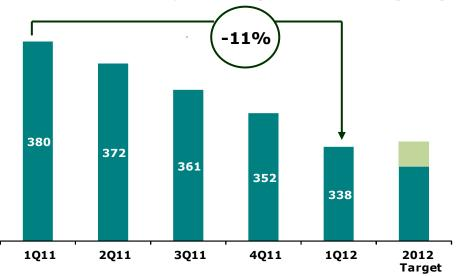


Strong cash cost reduction through increases in pulp production and electricity as well as reducing wood and fixed costs...







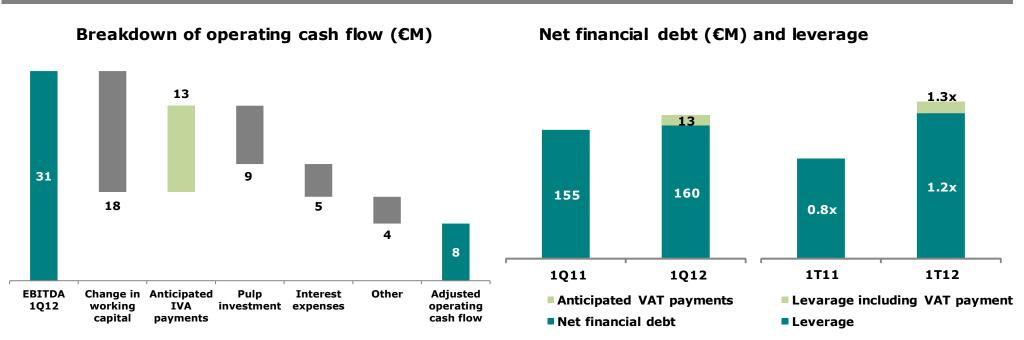


- Further reduction of cash cost, down -11% from 1Q11 to 338€/t in 1Q12 and -14% from the highs of 4Q10, due to higher pulp and energy production and reduce fixed costs, as well as chemical and wood
- The 338€/t cash cost has fulfilled the low end of the -4/-6% reduction range targeted for 2012, providing visibility to the achievement of the final objective for the year
- The production growth (greater dilution of fixed costs and better usage ratios of raw materials), the active management of wood supply, increased energy efficiency and reduction of fixed costs, will further reduce costs in the coming months



... consolidating the financial strengh of the company



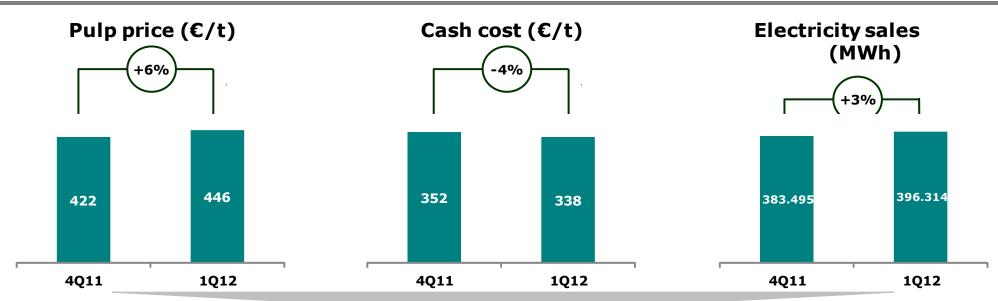


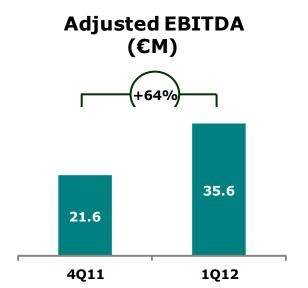
- Note: in 1Q 12 there were anticipadted VAT payment that are expected to be recovered in 2Q12 $\,$
 - Strong operating cash flow thanks to a solid working capital and investment management, in an environment of lower average prices
 - Net financial debt with recourse remained stable, with low leverage of 1.3 times EBITDA of the last twelve months
 - Additionally, there is a €55M non-recourse debt related to the "project finance" successfully signed in June 2011 for the construction of the 50MW plant in Huelva



Clear recovery of the results compared with the 4Q11





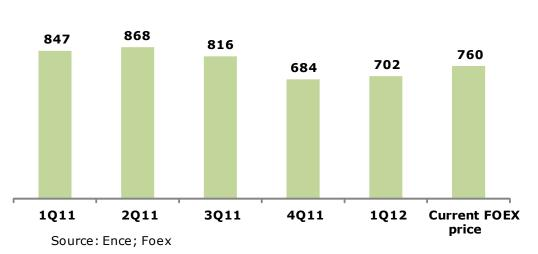




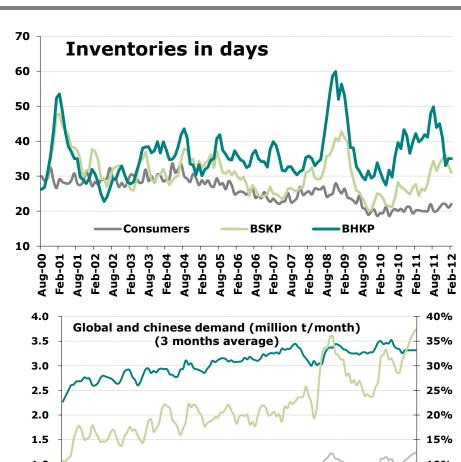
Strong outlook in 2012, with market prices showing an upward trend since December



Evolution of pulp prices (\$/t)



- The price of short fiber rose to \$760/t in late March, 17% above the minimum \$650/t reached in December, despite strong macroeconomic uncertainty, marking a clear floor at these levels
- The strength of demand on the basis of Chinese growth, low inventory levels and lower supply in 2Q12 by maintenance shutdowns are driving a rapid recovery in prices to reach \$800/t in May
- The current supply-demand balance and the perceived levels of cost in the sector aim to keep the medium term price range above previous cycles





Source: PPPC

Chinese demand Weight of China (rhs)

Conclusion



Solid operating results in 1Q12

Good outlook for 2012 results

Tangible mid term cash flow opportunities

Strong production and sales growth of pulp and electricity (2% & 8%)

Production growth (+2%/+5%) in 2012

From "forestry owner" to "forestry manager" allowing divestments for a total of 300M€ (Iberia & Uruguay) in 5 years

Cash cost reduction to €338/t

In line to surpass -4%/-6% 2012 guidance for cash cost

Goal to achieve an EBITDA of 100M€ in 2015 purely on renewables

Stable leverage in spite of low average pulp price

New price increases from current 760\$/t to 800\$/t May 1st

Strong cash flow generation to further improve Ence financial structure and push shareholder remuneration through buybacks

Disclaimer

This presentation contains statements that constitute forward looking statements in its general meaning and within the meaning of the Private Securities Litigation Reform Act of 1995. These statements appear in a number of places in this document and include statements regarding the intent, belief or current expectations of the customer base, estimates regarding future growth in the different business lines and the global business, market share, financial results and other aspects of the activity and situation relating to the Company. The forward-looking statements in this document can be identified, in some instances, by the use of words such as "expects", "anticipates", "intends", "believes", and similar language or the negative thereof or by forward-looking nature of discussions of strategy, plans or intentions.

Although ENCE believes that these statements are based on reasonable assumptions, such forward-looking statements, by their nature, are not guarantees of future performance and involve risks and uncertainties and actual results may differ materially from those in the forward looking statements as a result of various factors, most of which are difficult to predict and are generally beyond ENCE's control.

Analysts and investors are cautioned not to place undue reliance on those forward looking statements which speak only as of the date of this presentation. ENCE undertakes no obligation to release publicly the results of any revisions to these forward looking statements which may be made to reflect events and circumstances after the date of this presentation, including, without limitation, changes in ENCE's business or acquisition strategy or to reflect the occurrence of unanticipated events. Analysts and investors are encouraged to consult the Company's Annual Report as well as periodic filings filed with the relevant Securities Markets Regulators, and in particular with the Spanish Market Regulator.

The financial information contained in this document has been prepared under International Financial Reporting Standards (IFRS). ENCE may present financial information herein that is not prepared in accordance with IFRS. This non-GAAP financial information should be considered in addition to, but not as a substitute for, financial information prepared in accordance with IFRS. ENCE has included such non-GAAP financial information because ENCE's management uses such financial information as part of its internal reporting and planning process and to evaluate ENCE's performance. Accordingly, ENCE believes that investors may find such information useful. However, such non-GAAP financial information is not prepared in accordance with IFRS or any other generally accepted accounting principles, and such non-GAAP financial information, as defined and calculated by us, may be different from similarly-titled financial information used by other companies. Investors are cautioned not to place undue reliance on such non-GAAP financial information.



Ence, Energía y Celulosa

1Q12 Results

