### Ence Energía y Celulosa 2Q14 Results

July 30th, 2014



### Index

- A Progressing with the efficiency plan
- B 1H14 summary results

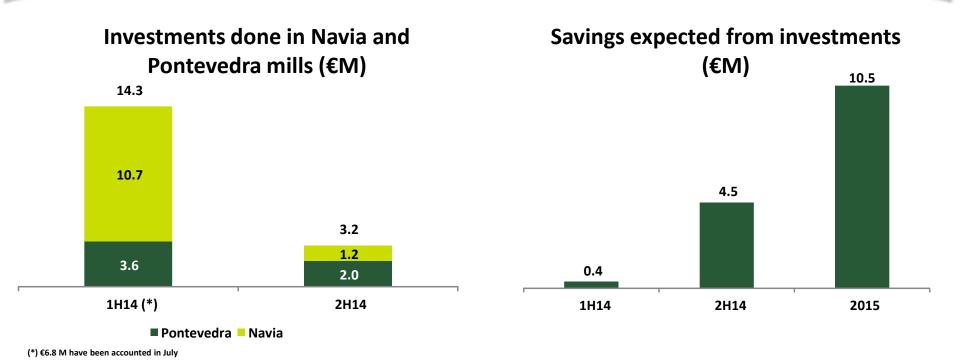


### Index

- A Progressing with the efficiency plan
- B 1H14 summary results



### 2 years payback investments to improve efficiency on track...

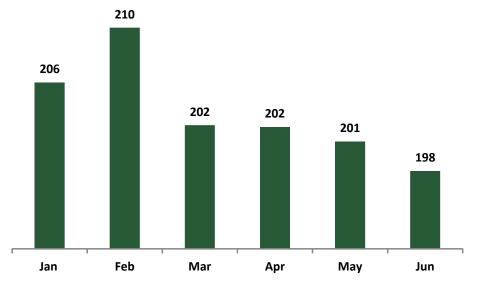


- Ence expects to fully implement its investments with expected return in 2 years, during the 2H14
- Committed investments have been reduced by 17%, while the estimate of the annual impact on the company's EBITDA of €11 M remains in line

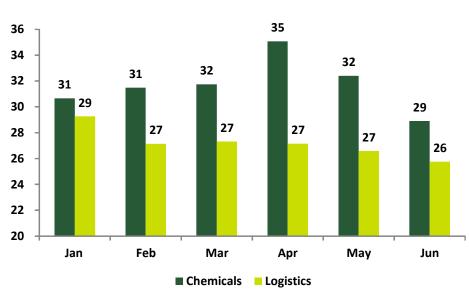


### ...while savings starting to contribute to cost reductions

# Wood cost evolution in Navia and Pontevedra (€/t)



## Chemical and logistic costs evolution in Navia and Pontevedra (€/t)



The reduction in wood prices implemented in 1H14 is starting to show in the cash cost



### Anticipated start-up of Merida 20MW biomass power plant



- ✓ Merida 20MW has achieved maximum production levels in July, with average operating rates at 85%,
   +13% above 6,500 hours per year entitled to receive a premium
- ✓ Performance indicators are in line with those contained in the EPC contract according to tests under execution
- √ The power plant started operations at the beginning of April, 6 months in advance of guidance
  (October 2014) and Ence expects to make the reception of the power plant in September, two months
  in advance of previous estimate
- ✓ Annual EBITDA will be close to €7 M assuming the impact of new regulatory framework



### Index

- A Progressing with the efficiency plan
- B 1H14 summary results



### 1H14 results

Despite regulatory impacts, recurrent net losses improve in 2Q14 (-€4 M) vs 1Q14 (-€12 M)

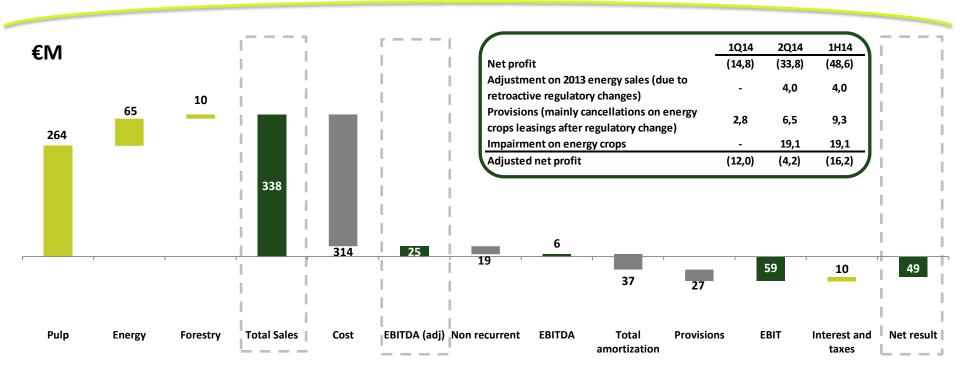
1H14

- Falling pulp prices in the semester, stabilizing close to \$730/t
- Solid balance sheet and cash flow generation maintained despite the impact of the new regulatory framework

Ence has negotiated its labor agreements with the unions, linking salaries to profits instead of CPI



### **Breakdown of 1H14 P&L**

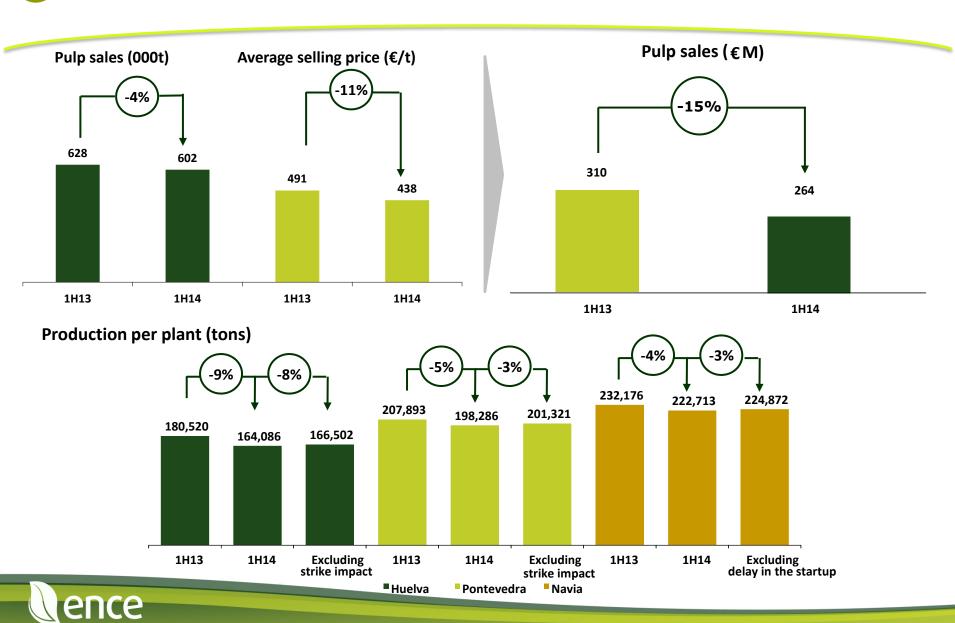


- 15% decrease in pulp sales in 1H14 vs 1H13 driven by lower pulp prices and decrease in volumes
- EBITDA has been penalized by €19 M of non recurrent impacts due to the regulatory changes: cancellation of leases for energy crops (€9 M), retroactive adjustments 2013 energy sales (€6 M) and other provisions (€3 M)
- Net profit in 1H14 (excluding non recurrent impacts due to regulatory change) stands at -€16 M,
   with 2Q14 showing an €8 M improvement vs 1Q14



### 1

### Negative mill's operating performance...



### 1

# ...and lower energy generation due to the energy reform and lower pool prices

34

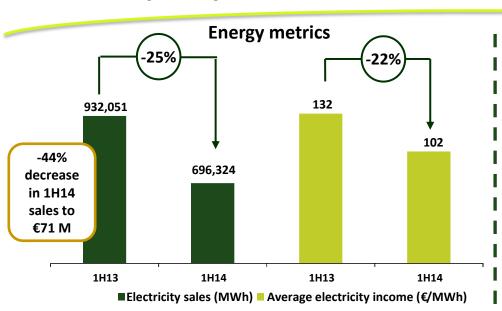
Jan

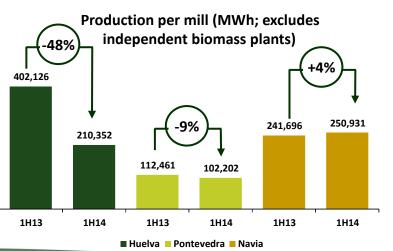
17

Feb

Mar

Apr





# Average pool price (€/MWh) 51 49 48 48 27 26

 Pool prices in Spain have returned to normal levels since May, with futures for coming months trading in line with regulatory estimate

May

Jun

Fut Aug-

Dec

Fut

2015

Regulatory

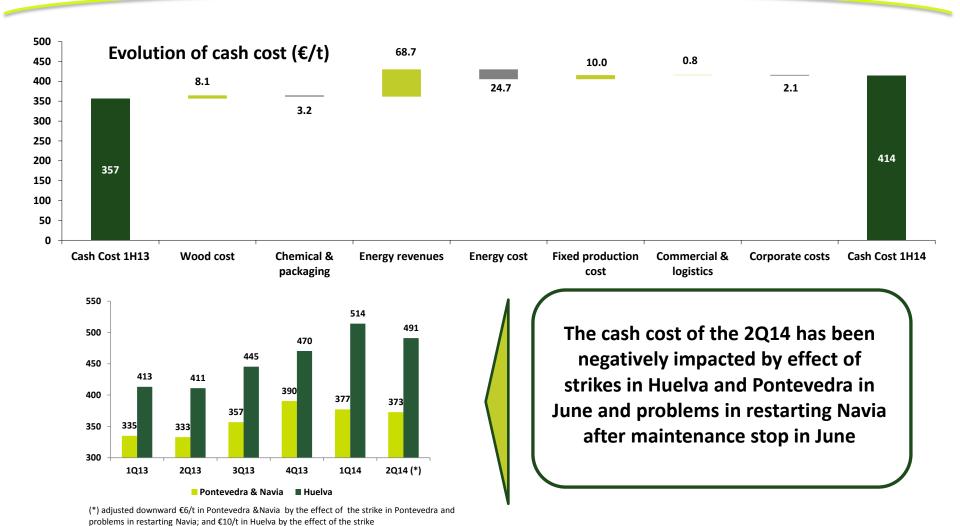
estimate

 Ence keeps hedging pool prices in order to guarantee income from the electricity business



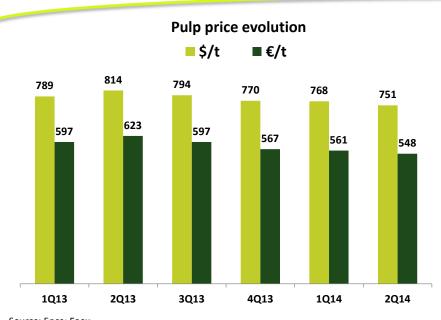
### 

### Cash cost impacted by regulatory changes





### Pulp prices stabilizing close to \$730/t...



Source: Ence; Foex

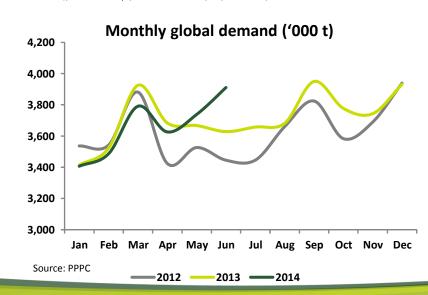
### Prices have averaged \$760/t in 1H14 thanks to:

- ✓ Consumer stocks at historical lows (19 days)
- ✓ Spread between soft and hardwood at maximum levels
- Strength of Chinese demand (+4% in 1H14)

Although prices have shown a downward trend during 1H14, prices are stabilizing close to \$730/t with global demand improving since May

#### Analyst pulp prices forecast (\$/t) Range Average

Source: Prices are \$/t CIF North Europe; contributors: Hawkins, RISI, Terra Choice, Valoise Vision

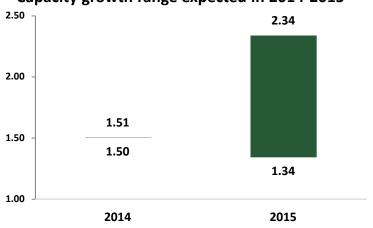




# 2 ... which are set to continue in 2014 despite new expected capacity

- ✓ Demand growth has been stronger than capacity growth thanks to strong evolution in emerging markets and delays in new capacity
- ✓ New supply expected from Maranhao (1.5 Mt), Montes del Plata (1.3 Mt) and Oji (0.4 Mt) have pushed prices down in 1H14, although full impact on supply will be delayed to 2015. However, this capacity will be offset as demand is expected to increase in line with last 4 years average
- ✓ Strength of Chinese demand increasing +13% CAGR for the last 5 years (1.38 million tons of new annual demand), equivalent to a new pulp mill per year

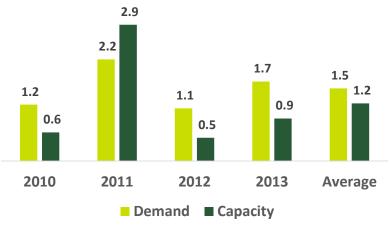
### Capacity growth range expected in 2014-2015



ource: RISI (May-14) and Hawkins Wright (Apr-14) estimates; data in million tons

# Chinese demand CAGR 08 - 13: +13% 13.5 14.5 15.6 2008 2009 2010 2011 2012 2013

### Demand and capacity growth in 2010-2013

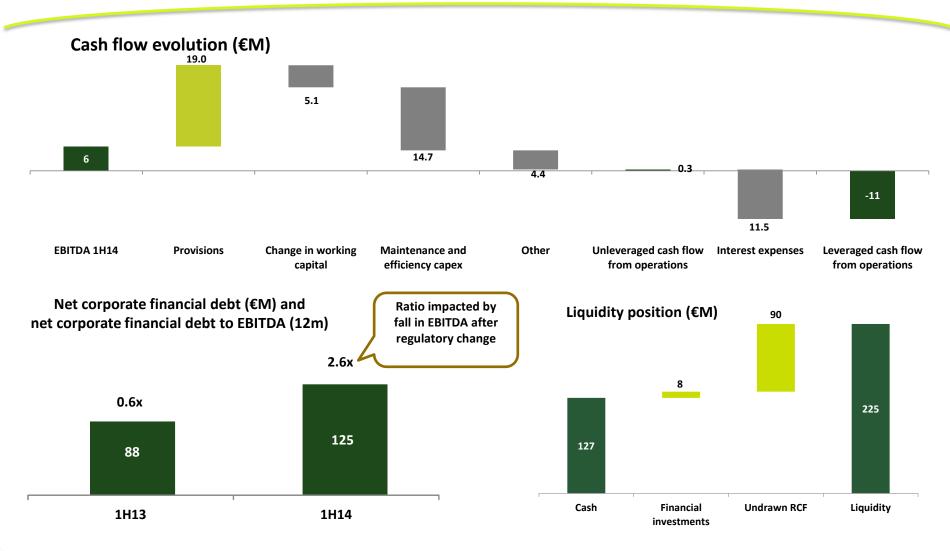


Source: PPPC; Hawkins Wright (Dec-13) estimates; data in million tons

Source: PPPC; figures in million tons



# 3 Solid financial situation with no relevant maturities in the short term





### Disclaimer

The information contained in this presentation has been prepared by Ence Energía y Celulosa, S.A. (hereinafter, "Ence").

This presentation includes data relating to future forecasts. Any data included in this presentation which differ from other data based on historical information, including, in a merely expository manner, those which refer to the financial situation of Ence, its business strategy, estimated investments, management plans, and objectives related to future operations, as well as those which include the words "anticipate", "believe", "estimate", "consider", "expect" and other similar expressions, are data related to future situations and therefore have various inherent risks, both known and unknown, and possess an element of uncertainty, which can lead to the situation and results both of Ence and its sector differing significantly from those expressly or implicitly noted in said data relating to future forecasts.

The aforementioned data relating to future forecasts are based on numerous assumptions regarding the current and future business strategy of Ence and the environment in which it expects to be situated in the future. There is a series of important factors which could cause the situation and results of Ence to differ significantly from what is expounded in the data relating to future forecasts, including fluctuation in the price of wood pulp or wood, seasonal variations in business, regulatory changes to the electricity sector, fluctuation in exchange rates, financial risks, strikes or other kinds of action carried out by the employees of Ence, competition and environmental risks, as well as any other factors described in the document. The data relating to future forecasts solely refer to the date of this presentation without Ence being under any obligation to update or revise any of said data, any of the expectations of Ence, any modification to the conditions or circumstances on which the related data are based, or any other information or data included in this presentation.

The information contained in this document has not been verified by independent experts and, therefore, Ence neither implicitly nor explicitly gives any guarantee on the impartiality, precision, completeness or accuracy of the information, opinions and statements expressed herein.

This document does not constitute an offer or invitation to acquire or subscribe to shares, in accordance with the provisions of Law 24/1998, of 28 July, on the Securities Market and its regulations. Furthermore, this document does not constitute a purchase, sale or swap offer, nor a request for a purchase, sale or swap offer for securities, or a request for any vote or approval in any other jurisdiction.



### Ence Energía y Celulosa 2Q14 Results

July 30th, 2014

