



Investors Presentation

April 2024























Disclaimer



The information contained in this presentation has been prepared by Ence Energía y Celulosa, S.A. (hereinafter, "Ence").

This presentation includes data relating to future forecasts. Any data included in this presentation which differ from other data based on historical information, including, in a merely expository manner, those which refer to the financial situation of Ence, its business strategy, estimated investments, management plans, and objectives related to future operations, as well as those which include the words "anticipate", "believe", "estimate", "consider", "expect" and other similar expressions, are data related to future situations and therefore have various inherent risks, both known and unknown, and possess an element of uncertainty, which can lead to the situation and results both of Ence and its sector differing significantly from those expressly or implicitly noted in said data relating to future forecasts.

The aforementioned data relating to future forecasts are based on numerous assumptions regarding the current and future business strategy of Ence and the environment in which it expects to be situated in the future. There is a series of important factors which could cause the situation and results of Ence to differ significantly from what is expounded in the data relating to future forecasts, including fluctuation in the price of wood pulp or wood, seasonal variations in business, regulatory changes to the electricity sector, fluctuation in exchange rates, financial risks, strikes or other kinds of action carried out by the employees of Ence, competition and environmental risks, as well as any other factors described in the document. The data relating to future forecasts solely refer to the date of this presentation without Ence being under any obligation to update or revise any of said data, any of the expectations of Ence, any modification to the conditions or circumstances on which the related data are based, or any other information or data included in this presentation.

The information contained in this document has not been verified by independent experts and, therefore, Ence neither implicitly nor explicitly gives any guarantee on the impartiality, precision, completeness or accuracy of the information, opinions and statements expressed herein.

This document does not constitute an offer or invitation to acquire or subscribe to shares, in accordance with the provisions of Royal Legislative Decree 4/2015, of 23 October, approving the consolidated text of the Securities Market Act. Furthermore, this document does not constitute a purchase, sale or swap offer, nor a request for a purchase, sale or swap offer for securities, or a request for any vote or approval in any other jurisdiction.

The use by ENCE ENERGIA Y CELULOSA, S.A. of any MSCI ESG RESEARCH LLC or its affiliates ("MSCI") data, and the use of MSCI logos, trademarks, service marks or index names herein, do not constitute a sponsorship, endorsement, recommendation, or promotion of ENCE ENERGIA Y CELULOSA, S.A by MSCI. MSCI Services and data are the property of MSCI or its information providers, and are provided "as-is" and without warranty. MSCI names and logos are trademarks or service marks of MSCI.



Index:

- 1. Overview
- 2. Pulp Business
 - a. Market pulp industry
 - b. Positioning and competitive advantages
 - C. Strategic priorities
- 3. Renewable Business
 - a. Positioning and competitive advantages
 - b. Strategic priorities



Ence Group

Main ideas



We are leaders in the circular bioeconomy

We are a leading European eucalyptus pulp producer and the largest biomass power producer in Spain

We manage two independent and complementary businesses

The Pulp and Renewable businesses are physically, legally and financially separated

Consistent delivery of EBITDA and Cash throughout the cycle

The Renewables business complements the cyclical nature of the Pulp business

We have a solid balance sheet and a strong liquidity position

Long-term financing without covenants in the Pulp business

We have a clear growth and diversification strategy

5

With leverage limits and ROCE targets per business

We lead our industry in sustainability

We are recognized by prestigious agencies and indices, in environmental, social and corporate governance (ESG).

ULP Business

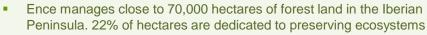
RENEWABLES Business

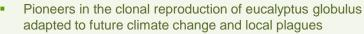
Leading the circular bioeconomy

4 activities, 2 businesses, 1 vision



Sustainable forestry management





 Our plantations remove >600.000 t of CO₂ annually from the atmosphere.

Platform to produce carbon credits and ecosystem services to monetize them in the voluntary CO2 market

3 Mn tons of wood acquired annually in the vicinity of our biomills, from certified responsible sources using our unique supply chain









Eco-efficient production of special pulp

- We are a leading European eucalyptus pulp producer, with 1.2 Mn tons of installed capacity (>1 Mn tons of annual pulp production)
- Our production process is environmentally friendly and is an important example of energy efficiency, decarbonization and the circular bioeconomy
- We produce natural, renewable and biodegradable materials, which are substitutes for plastic used in multiple applications
- We have a growing portfolio of adapted and more sustainable products with higher margins under our trademark Ence Advanced

Biogas & other renewables

- Ence incorporated a new subsidiary in 2022 for the development and operation of biomethane plants.
- Our biomethane plants will recycle local organic waste into biomethane, with its associated sustainability certificate, and a high-quality organic fertilizer.
- We aim at reaching 1 TWh of biomethane production per year by 2030
- Ence has also developed 373 MW in PV projects that will be sold at RTB in 2023-2024. Another 300 MW are at an earlier stage of development.









Biomass electrical and thermal energy

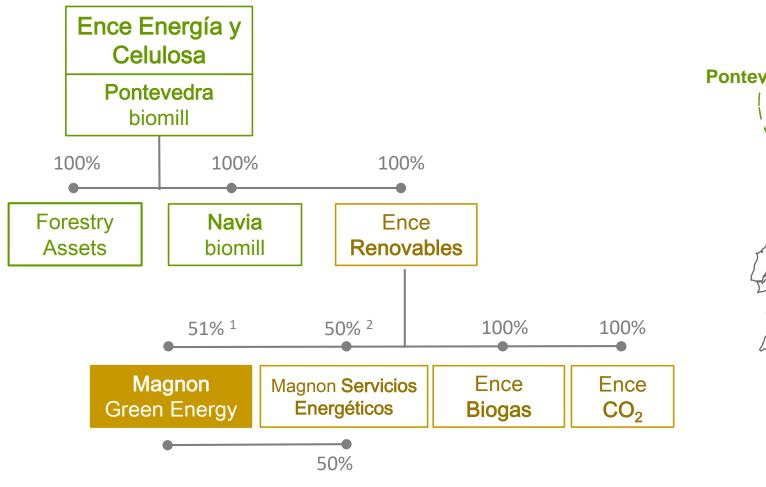
- We are the largest biomass power producer in Spain, with an installed capacity of 266 MW (40% market share) and 100 MW growth pipeline
- We draw exclusively on local agricultural and forest byproducts, mitigating their environmental impact and reducing fire risk. All our biomass power plants are certified in compliance with the RED II renewable directive.
- Our biomass plants are fully manageable and contribute to EU decarbonisation goals
- Currently working with potential industrial customers in Spain to produce and sell renewable thermal energy.



Pulp and Renewable Energy

2 independent and complementary businesses







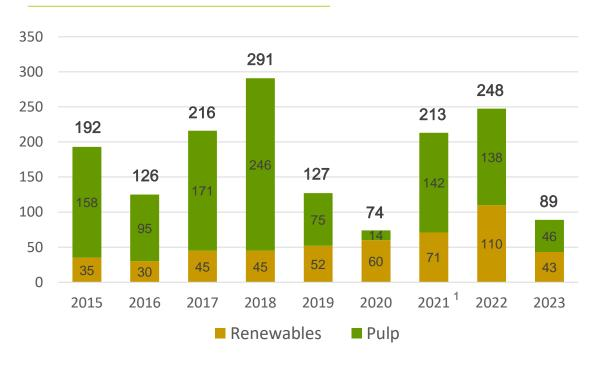
- 1 Ence directly controls 51% of the equity. Ancala Partners controls the remaining 49%.
- 2 Ence directly controls 50% of the equity. Magnon Green Energy controls the remaining 50%...

Consistent delivery of EBITDA and cash throughout the cycle

The Renewable business complements the cyclical nature of the Pulp business

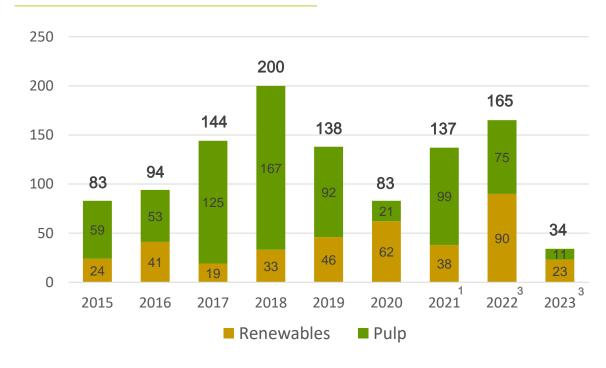






Average EBITDA ¹ 2015 - 2023: €175m

2015 – 2023 LTM normalized FCF per business ² €m



Average normalized FCF ² 2015 - 2023: €120m

^{1 2021} excludes the impact one-off pulp and energy price hedges arranged in 2020, during the pandemic

Normalized FCF = EBITDA +/- change in working capital - maintenance capex - net interest payments - income tax payments. Measure of the cash flow available for growth capex, net debt reduction and dividends

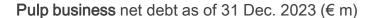
³ FY22 and FY2023 normalized FCF adjusted by excess regulated remuneration (Ro) collected in 2022 and returned in 2023 amounting to €85m

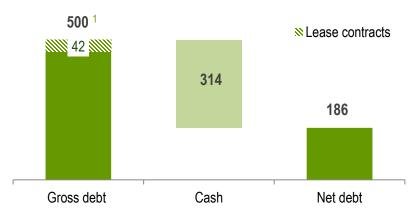
Low leverage position vs. our average cycle EBITDA

Solid cash balance of €345m at 31 Dec. 2023



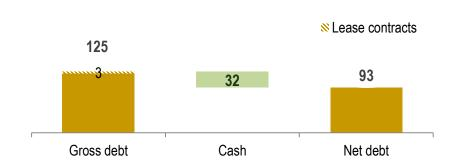
2028 and following







Renewables business net debt as of 31 Dec. 2023 (€ m)



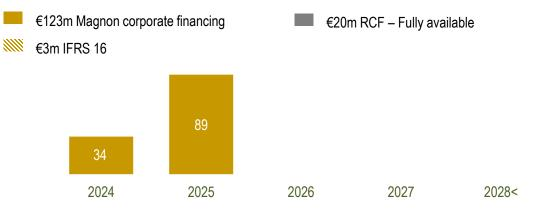


Pulp business debt maturity schedule (€ m) €362m of bilateral loans €130m RCF - Fully available €42m IFRS16 €53m commercial paper program €43m of public sector financing 150 94 86 168 88 53 84 79 75 67 56

Renewables business debt maturity schedule (€ m)

2025

2024



2026

2027

Capital allocation priorities

With clear leverage limits and ROCE targets for each business



1) Maintain a strong balance sheet with prudent leverage limits per business:

- Pulp business
 Net Debt / EBITDA < 2.5x</p>
- Renewable Energy business
 Net debt / EBITDA < 5.0x</p>

Note: leverage calculated with the average cycle EBITDA


3) Shareholder remuneration:

Enhanced dividend policy linked to

- > FCF generation
- and leverage limits per business

3 annual payments

Note: leverage limits considering capex plans and commitments



2) Fund organic investments with clear ROCE¹ targets per business:

- Pulp business: >12%
- > Renewable Energy business: >10%

1 ROCE = EBIT / Equity + Net Debt (including leases)

4) M&A opportunities

Strong track record creating value through M&A and selective asset rotation in the Renewable Energy business

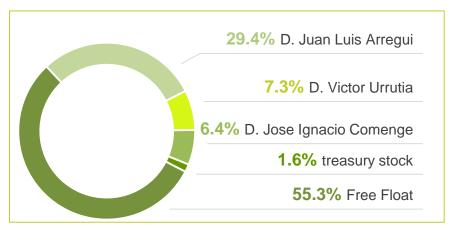
Robust corporate governance with a supportive shareholder base

Management remuneration aligned with shareholder interests



Shareholding Structure

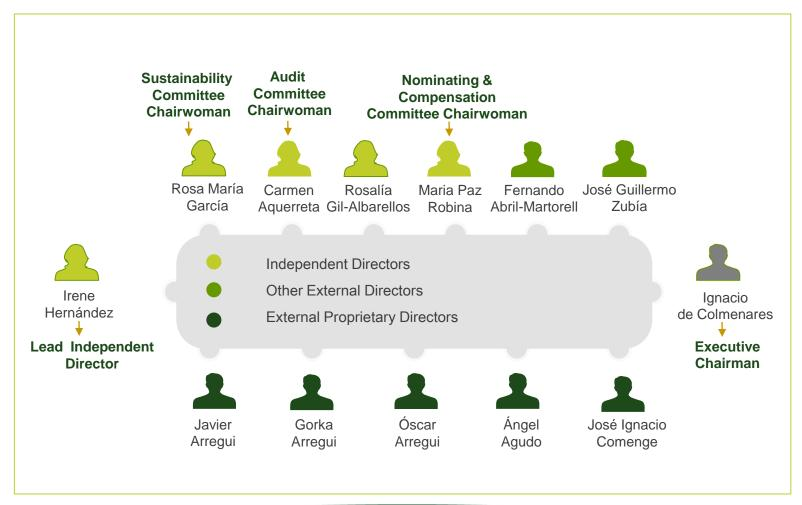
As of Dec. 2023



Transparency & best practices

- 38% independent and female directors
- Audit, Remuneration and Sustainability committees chaired by independent directors
- 60% of independent directors at the Audit and Remuneration committees
- Management remuneration aligned with shareholder interests
- Sustainability targets account for 15% of management's short-term bonus and for 25% of their long-term bonus

Board of Directors



ENCE: industry leader in sustainability (Sustainalytics)

4 sustainable priorities





- Health and safety
- Social license to operate (odour, noise and dust)
- 3. Water consumption
- 4. GHG emission reduction
- 5. Climate change
- Biodiversity



- A. Climate policy
- B. Biodiversity policy
- C. Environmental policy



- Ence Advanced pulp
- 2. Bleached recycled pulp
- Carbon sinking and ecosystem services
- 4. Improved forestry material
- 5. Biomethane
- 6. Renewable industrial heating
- 7. Biogenic CO₂



- Sustainable forestry certification
- 2. Due diligence in the value chain



- Equality, talent development and retention
- Professional development in local communities
- 3. Social Investment Plan
- 4. Relation with stakeholders

Cross-cutting objectives

Strengthen governance in each area Strengthen the *ethics and compliance* function

A. Stakeholder Engagement policy

























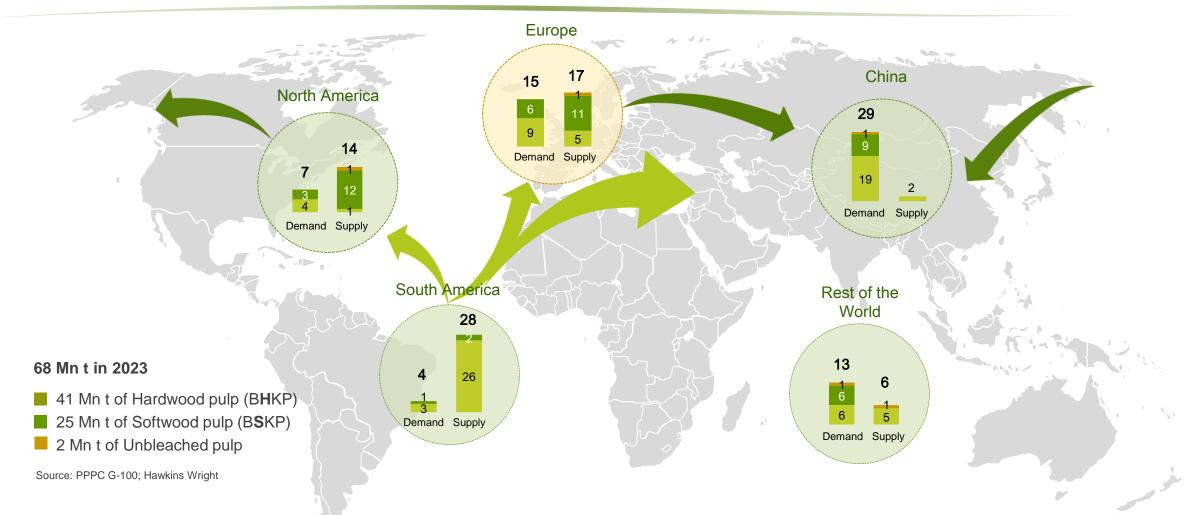




The global market pulp industry

Ence is a leading hardwood pulp producer in Europe with a ~10% European market share





China has 6 Mn tons of high cost integrated hardwood pulp capacity based on imported wood, acting as a floor mechanism for pulp prices

Hardwood pulp vs. softwood pulp

Substitutive materials with an average price spread of c.100 USD/t



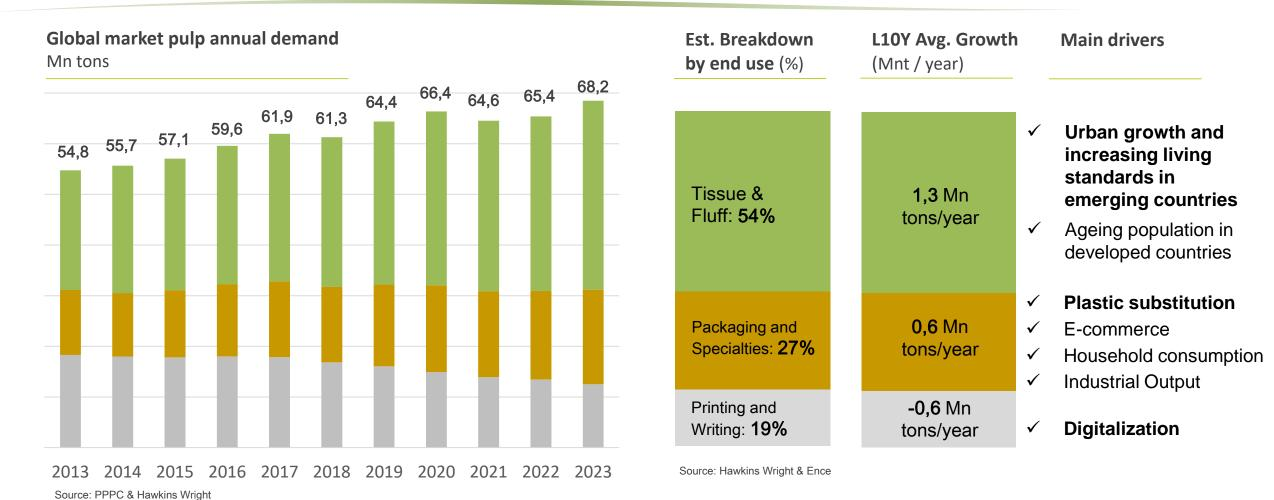
Softwood pulp (BSKP) Hardwood pulp (BHKP) Substitutive Most hardwood pulp Most softwood pulp Source from eucalyptus wood materials from pine & spruce wood Best suited for products Best suited for higher with high smoothness, **Primary Use** durability & strength (e.g. opacity and uniformity (e.g. printing & writing) tissue) Eucalyptus only grows under More abundant pines are Geography specific climate conditions better adapted to cold (Iberia & LatAm) climates (Nordic) Yield¹ Iberia: 4.8 Scandinavia: 1.1 Last 10 years NET High **Production Cost** Low average price spread of c.100 \$/t

¹ Tons of pulp / ha / year

Continued market pulp demand growth

Boosted by structural megatrends



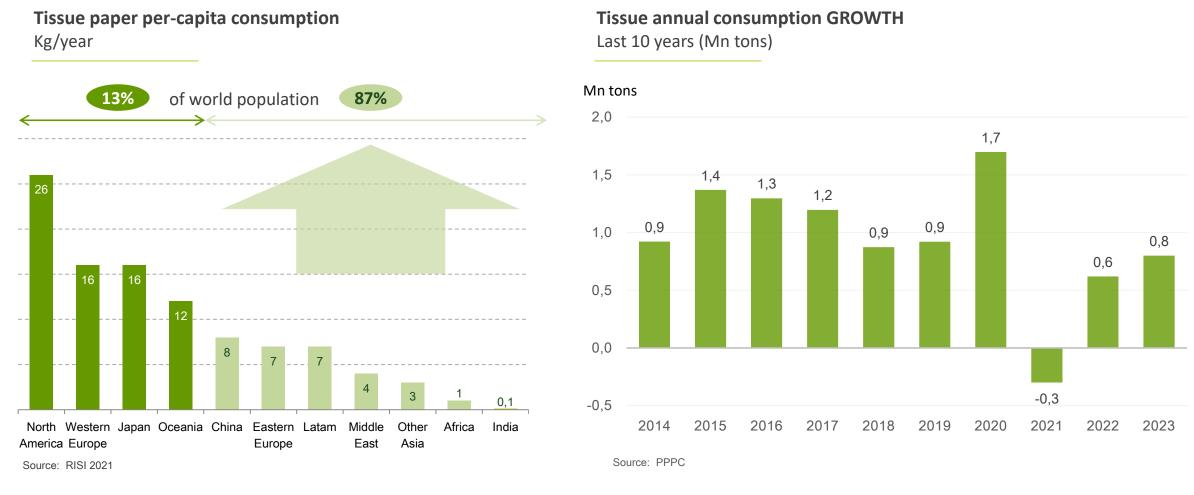


Average market pulp demand growth of 1.3 million tons per year driven by tissue and hygiene products

Tissue is the fastest growing paper segment

Driven by urban growth and increasing living standards in emerging countries





87% of the world population is starting to use tissue and hygiene products

Paper packaging is the best sustainable alternative to plastic packaging

A growing opportunity for the pulp and paper industry





Plastic used in food and beverage packaging is expected to halve by 2040, providing a secular tailwind for pulp and paper based packaging

No large pulp capacity increases confirmed for 2025 - 2027

Supporting an improving outlook for pulp prices







Industry specialist consensus (BHKP USD / ton)



Source: Average estimates from Hawkins Wright, TTO, Norexeco (April 2024)

Pulp demand growth expected to exceed supply growth over 2024 – 2027 supporting an improving outlook for pulp prices



Pulp business positioning and competitive advantages

A leading European eucalyptus pulp producer

Recognized for the quality, flexibility and sustainability of our pulp production



Navia biomill



Location:	Asturias – Own land
Installed capacity:	685.000 tons / year
Annual production:	614.000 tons (2023)
Bleaching system:	ECF

Pontevedra biomill



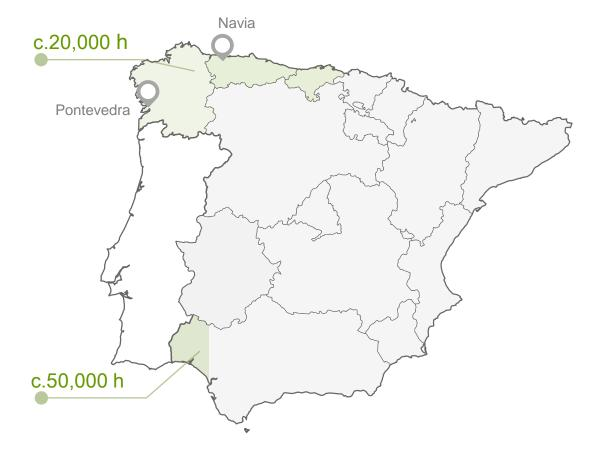
Location:	Galicia – Public concession until 2073
Installed capacity:	515.000 tons / year
Annual production:	431.000 tons (2021)
Bleaching system:	TCF

Largest private forest manager in Spain

Pioneers in the clonal reproduction of eucalyptus globulus and its adaptation to climate change



Ence eucalyptus plantations Hectares



Annual production and book value 2023:

- ✓ Annual production: > 0,3 million m³/year
- ✓ Book value: €155m (€88m land + €67m standing timber)

Sustainability certification and biodiversity 2023:

- √ 84% of the forest land is certified
- ✓ 22% of hectares are dedicated to preserving ecosystems

Carbon sink:

✓ Our plantations annually remove >600.000 t of CO₂ from the atmosphere

Innovation:

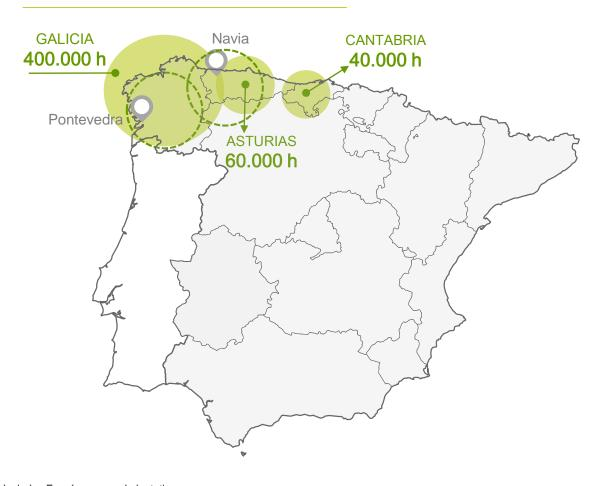
- ✓ Pioneers in the clonal reproduction of eucalyptus globulus
- ✓ Advanced Plant Material Improvement Program to adapt to future climate change and local plague conditions
- ✓ 3 Eucalyptus nurseries in Spain and 12 million improved clones and seedlings produced annually.

Local wood sourcing

We benefit from our close access to eucalyptus plantations around our biomills



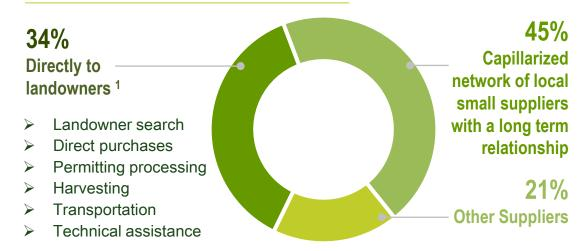
Eucalyptus plantations surface in N.W. Spain



Main figures (FY2023):

- √ 3 million m3 of wood purchased
- ✓ 96% sourced locally in Spain
- √ 73% of supplied wood certified
- √ >99% wood suppliers homologated
- ✓ <110 Km of average supply distance
 </p>

Supplier split (%)



1 Includes Ence's managed plantations

Growing portfolio of Ence Advanced pulp products with higher margins

28% of total pulp sales in 4Q23



	Quality	Cost	Sustainability	Enhanced technical properties
porocell **	++			✓ High porosity pulp for filter and coated papers
closecell	++		+	 ✓ Used as a plastic alternative in packaging for the food & beverage industry ✓ Low porosity material
powercell	+	++	+	 ✓ High strength pulp aiming to substitute softwood pulp ✓ Minimizes the energy consumption during the refining process
decocell decocell	++			 ✓ Low wet-expansion pulp suitable for decor paper applications ✓ Narrow range of porosity
naturcell		+	++	 ✓ First unbleached hardwood pulp in the market ✓ Certified CO² footprint during the product life cycle ✓ Increases tissue softness

Ence Advanced pulp products offer a lower environmental footprint and better technical properties with a higher margin

Just-in-time service with 5-7 days delivery

Compared to 40 days from LatAm producers





Ence has a privileged access to the European market with a capilliarized sales force and a top customer service



Growth and diversification projects in the Pulp business

Without increasing the consumption of wood



Status: On track
ROCE target: >12%

Status: On track
ROCE target: >12%

FLUFF

To diversify Navia's product range into Fluff pulp production for the absorbent hygienic products industry in Europe, substituting imported Fluff

Substitution target	125 Kt
Estimated Capex	€30m in 24-25
Exp. commissioning	4Q 2025

Status: Engineering and permitting phase

ROCE target: >12%

BLEACHED RECYCLED PULP

To produce bleached recycled pulp in As Pontes (Galicia) using recovered cardboard and paper, recovered water and recovered land, without increasing the consumption of wood

Production target	+100 Kt
Expected Decision	2025
Estimated Capex	>€125m
Exp. commissioning	2027



ENCE ADVANCED PULP

To develop and sell our differentiated products, with a lower environmental footprint and enhanced technical properties at a higher price

Substitution target > 500 Kt by 2028

Estimated Capex (



Pontevedra Avanza

Project to boost the efficiency and flexibility of Pontevedra biomill





- Project to boost the efficiency and flexibility of Pontevedra biomill:
 - ✓ Reduce its cash-cost by 50 €/ton
 - ✓ Improve its flexibility to use different species of eucalyptus
 - Continue moving from standard pulp to Ence Advanced pulp products

Current Status	Engineering phase
Expected Investment Decision	4Q24
Estimated Capex	€120m in 2025 - 2030
ROCE Target	>12%

Execution of these projects will be adapted and aligned to our cash flow generation throughout the pulp cycle and to our leverage and dividend policies





Positioning and competitive advantages in Renewables

Ence is the largest biomass power producer in Spain with 40% market share

A regulated business that ensures a minimum 7.4% return for a standard plant



Biomass Power Plants Portfolio



Operating biomass power plants 266 MW



2 biomass projects 100 MW

Ready to participate in future biomass capacity auctions



Biomass regulation ensures a minimum return of 7.4%¹ for a standard plant

Biomass power plants sell their power production at a regulated price. The difference between the regulated and the market energy price is settled through an adjustment in the annual remuneration for investment

We draw exclusively on local agricultural and forest byproducts, mitigating their environmental impact and reducing fire risk

All Ence biomass power plants are certified according to the Sure System certification scheme, in compliance with the RED II renewable directive.

Biomass is the only renewable technology, along with hydro, that is fully manageable

Ence provides ancillary services to the Spanish power grid operator (TSO)

¹ Profitability was set at 7.4% until 2031 by Royal Decree 17/2019



Growth and diversification projects in Renewables

Biogas, renewable thermal energy, and green fuels



Status: 8 plants in engineering and permitting +12 plants with location and feasibility

ROCE target: >12%

BIOGAS

Biomethane generation from the recycling of local organic waste, including the associated sustainability certificate and a high-quality organic fertilizer as a byproduct

Target	1 TWh by 2030
Estimated production	50 GWh / plant
Estimated capex	€20m / plant
	7
	The same of the sa

Status: Final bidder in **5** contracts + 15 contracts in progress

ROCE target: >11%

RENEWABLE THERMAL ENERGY

Development and operation of comprehensive thermal energy solutions based on biomass for industrial applications


rarget	2 TWN by 2030
Estimated production	60-200 GWh / plant
Estimated capex	€6–20m / plant

Status: Engineering and permitting to capture biogenic CO₂

GREEN FUELS

As the leading player in Iberia in eucalyptus pulp and biomass energy, Ence Group annually produces around 6 million tons of biogenic CO₂ in its different businesses

This biogenic CO₂ could be used to produce green fuels, such as emethanol or sustainable aviation fuel



Other growth and diversification opportunities in Renewables

Biomass Supply, ancillary services, sale of PV projects and carbon credits




BIOMASS SUPPLY

Biomass supply services in Iberia for the growing demand for thermal energy & biofuels



ANCILLARY SERVICES

All our biomass power plants are equipped to provide ancillary services to the electricity system operator



SALE OF PV PROJECTS

140 MW sold in 2023 and 233 MW to be sold in 2024.

Another 300 MW at an earlier stage of development



CARBON CREDITS

Registering and selling CO₂ credits from our forestry operations

1,000 hectares already registered with Spanish Climate Change Office



Thank You!





Alberto Valdes

Head of Investor Relations

Investor Relations contact details:

Email: ir@ence.es

Phone: (+34) 91 337 85 53

Alternative Performance Measures (APMs)

Pg.1



Ence presents its results in accordance with generally accepted accounting principles, specifically IFRS. In addition, its quarterly earnings report provides certain other complementary metrics that are not defined or specified in IFRS and are used by management to track the company's performance. The alternative performance measures (APMs) used in this presentation are defined, reconciled and explained in the corresponding quarterly earnings report publicly available through the investor section of our web page www.ence.es.

EBITDA

EBITDA is a measure of operating profit before depreciation, amortisation and forest depletion charges, non-current asset impairment charges, gains or losses on non-current assets and other non-operating items that undermine the comparability of the numbers.

EBITDA is an indicator used by management to track the Group's recurring profitability over time. This metric provides an initial approximation of the cash generated by the Company's ordinary operating activities, before interest and tax payments, and is a measure that is widely used in the capital markets to compare the earnings performances of different companies.

OTHER NON-OPERATING ITEMS

Other non-operating items refers to ad-hoc income and expenses unrelated to the Company's ordinary business activities that render two reporting periods less comparable.

CASH COST

The production cost per tonne of pulp, or cash cost, is the key measure used by management to measure and benchmark its efficiency as a pulp maker. The cash cost includes all of the costs directly related with the production and sale of pulp that impact cash flows. Therefore, it does not include asset depreciation and amortisation charges, impairment losses on non-current assets or gains or losses on their disposal, other non-operating items, finance income or costs or income tax.

The cash cost can be measured as the difference between revenue from the sale of pulp and EBITDA in the Pulp business, adjusted for the settlement of hedges, the effect of adjustments for tariff shortfall/surplus (the regulatory collar) on energy sales, forest depletion charges and the change in inventories. To calculate the cash cost, the related production costs are divided by the volume of tonnes produced, while overhead and sales and logistics costs are divided by the volume of tonnes sold.

OPERATING PROFIT PER TONNE OF PULP

The operating profit is a yardstick for the operating profit generated by the Pulp business without taking into account asset depreciation and amortisation charges, impairment losses on non-current assets and gains or losses on their disposal and other non-operating items, adjusted for the settlement of hedges, the effect of the regulatory collar on energy sales and forest depletion charges.

Alternative Performance Measures (APMs)

Pg.2



It provides a comparable measure of the business's profitability and is measured as the difference between the average sales price per tonne, calculated by dividing revenue from the sale of pulp by the number of tonnes sold, and the cash cost.

NET FINANCE COST AND OTHER FINANCIAL ITEMS

Net finance cost encompasses the various items of finance income and finance costs, while other financial items encompasses exchange differences, the change in the fair value of financial instruments and impairment losses on financial instruments and gains or losses on their disposal.

MAINTENANCE, EFFICIENCY, GROWTH AND SUSTAINABILITY CAPEX

ENCE provides the breakdown of the capital expenditure included in its statement of cash flows for each of its business classifying its investments into the following categories: maintenance capex, efficiency and growth capex, sustainability capex and financial investments.

Ence's technical experts classify its capital expenditure using the following criteria: Maintenance capex are recurring investments designed to maintain the capacity and productivity of the Company's assets. Efficiency and growth capex, meanwhile, are investments designed to increase those assets' capacity and productivity. Lastly, sustainability capex covers investments made to enhance quality standards, occupational health and safety and environmental performance and to prevent contamination. Financial investments correspond to payments for investments in financial assets.

The disclosure of capex cash flows broken down by area of investment facilitates oversight of execution of the published Business Plan.

OPERATING CASH FLOW

The operating cash flow coincides with the net cash from operating activities presented in the statement of cash flows. However, operating cash flow is arrived at by starting from EBITDA, whereas net cash from operating activities is arrived at by starting from profit before tax. As a result, the adjustments to profit do not coincide in the two calculations. This APM is provided to reconcile EBITDA and operating cash flow.

FREE CASH FLOW

Ence reports free cash flow as the sum of its net cash flows from operating activities and its net cash flows from investing activities. Free cash flow provides information about the cash generated by the Group's operating activities that is left over after its investing activities for the remuneration of shareholders and repayment of debt.

Alternative Performance Measures (APMs)

Pg.3



NORMALISED FREE CASH FLOW

Normalised FCF is the sum of EBITDA, the change in working capital, maintenance capex, net interest payments and income tax payments. It provides a proxy for the cash generated by the Company's operating activities before collection of proceeds from asset sales, the adjustments related with electricity sector regulations and other adjustments to profit. It represents the amount available for investments other than maintenance capex, for shareholder remuneration and for debt repayment.

NET DEBT / (CASH)

The borrowings recognised on the balance sheet, include bonds and other marketable securities, bank borrowings and other financial liabilities. They do not include, however, the measurement of derivatives or borrowings from Group companies and associates.

Net debt/(cash) is calculated as the difference between current and non-current borrowings on the liability side of the statement of financial position and unrestricted cash on the asset side, which includes cash and cash equivalents, the debt service cash reserve (included with non-current financial assets) and other financial investments (within current assets).

Net debt/(cash) provides a proxy for the Group's net indebtedness or liquidity and is a metric that is widely used in the capital markets to compare the financial position of different companies.

ROCE

ROCE stands for the return on capital employed and is used by management as a key profitability performance indicator. It is calculated by dividing EBIT for the last 12 months by average capital employed during the period, capital employed being the sum of equity and net debt. For the Pulp business, equity is calculated as the difference between consolidated equity and the equity recognised by the Renewable Energy business.

ROCE is widely used in the capital markets to measure and compare the earnings performance of different companies.



























Delivering value Delivering commitments

